#### **GMO** INTERNET GROUP

Presentation of Financial Results for the First Quarter of Fiscal Year 2011

May 11<sup>th</sup>, 2011 GMO CLOUD K.K. (Mothers of the Tokyo Stock Exchange3788)



http://ir.gmocloud.com/

# Notice concerning the handling of the material:

The contents of this document are based on generally recognized economic and social condition as well as assumption judged to be reasonable by GMO Internet Group as of May 11th, 2011. However, please note that they are subject to change without prior notice in the event of changes in the business environment or other unforeseen occurrences.

# Agenda



- 1. Summary and Conclusion
- 2. Financial Highlights
- 3. Business Overview
  - Hosting Business
  - Security Business
  - Solutions Business
- 4. Financial Forecast 2011

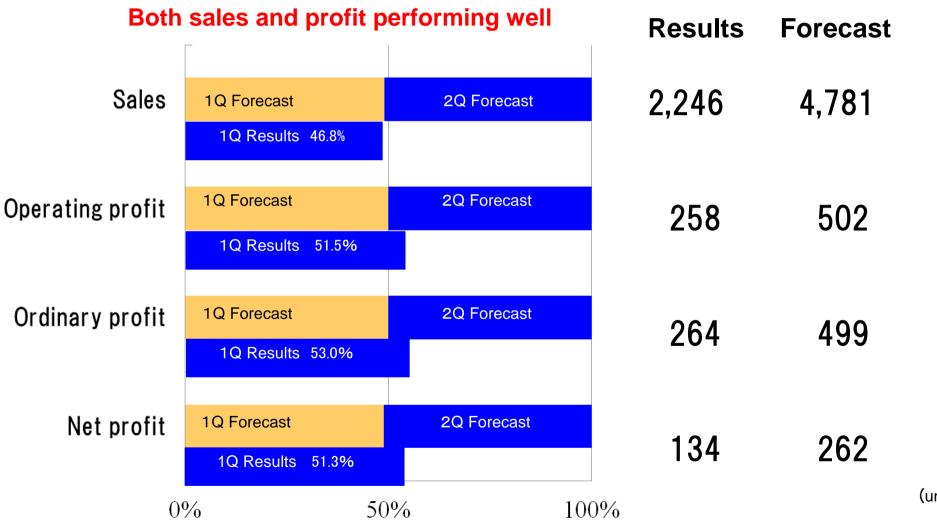


# 1. Summary and Conclusion

# Summary through First Quarter FY2011



#### Progress for the Second Quarter Consolidated Accounting Period (Interim)



(unit:million yen)

#### Main Points of Fiscal Results for 1Q of FY 2011



#### **♦** Hosting Services

- 1. Shared hosting services
  Sales and contracts were both up, rising 20.2% and 55.5%, respectively, from the previous fiscal year after the appeal of the low-end brand launched in the preceding year and following the inclusion of Wadax Inc. in the Group.
- Dedicated and managed hosting services
   Sales and contracts remained firm: Sales were up 14.5% and contracts grew 16.1% from the preceding year.
- 3. The GMO Cloud private cloud solution was released in February. => In April, the *IQ cloud* virtual private cloud and *GMO Cloud Public* were released.

#### ♦ Security Services

- 1. Steady growth achieved: Sales up 15.6% and operating profit up 46.9% from the previous fiscal year.
- 2. Geographic expansion continued with a 39.6% year-on-year increase in resellers, from 2,137 to 2,984.

#### ♦ Solutions Services

- 1. Sales dropped partly because of the Great East Japan Earthquake: sales down 5.2% and operating profit falling 13,965,000 yen from the preceding quarter.
- 2. The number of users of the fast translation service continue to climb, rising to 12,454, up 79.7% from a year earlier.
- 3. Services for smartphones achieved steady sales.



# 2. Financial Highlights

#### Consolidated States of Income



	Fiscal		
(Unit:million yen)	1Q of FY2010	1Q of FY2011	YoY
Sales	2,021	2,246	+11.1%
Costs of Sales	776	910	+17.3%
Gross profit on sales	1,244	1,336	+7.4%
Sales, general & administrative expenses	984	1,077	+9.5%
Operating profit	260	258	-0.8%
Ordinary profit	265	264	-0.4%
Net profit	133	134	+0.8%

# Segment Information

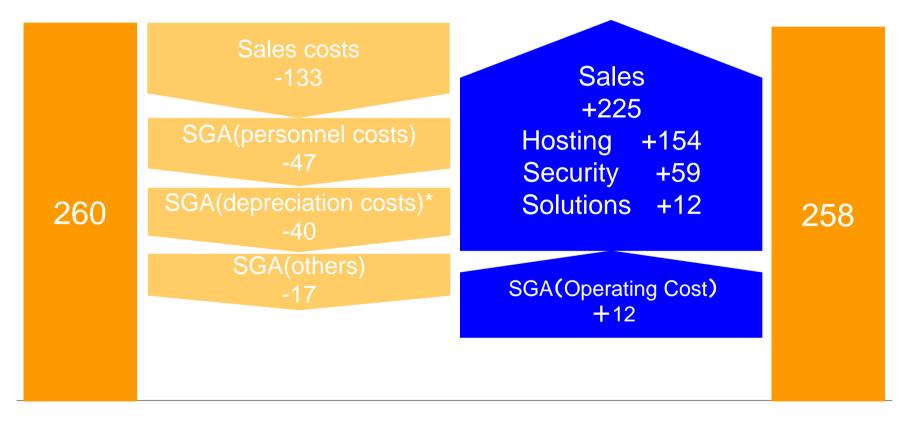


	Sales				営業利益		
(Unit: million yen )	FY2010 1Q	FY2011 1Q	YoY	(Unit: million yen )	FY2010 1Q	FY2011 1Q	YoY
Hosting Services	1,530	1,694	+10.7%	Hosting Services	222	208	-6.0%
Security Services	393	455	+15.6%	Security Services	40	59	+46.9%
Solutions Services	115	127	+9.9%	Solutions Services	-6	-14	-
Intercompany transaction adjustment or all companies	-18	-30	-	Intercompany transaction adjustment or all companies	4	4	-
Consolidated total	2,021	2,246	+11.1%	Consolidated total	260	258	-0.6%

# Consolidated Operating Profit: Factors behind increase and decreases by type (Q o Q)



(Unit: million yen)



2010/1Q

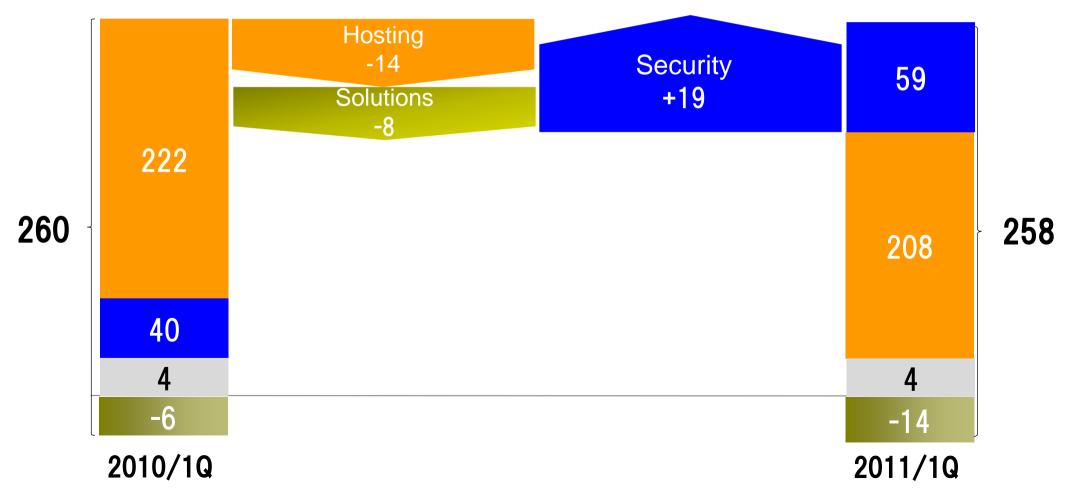
\*Goodwill is included

2011/1Q

# Consolidated Operating Profit: Factors behind increase and decreases by segments (Q o Q)







## Sales by Segment (Quarterly Trends)





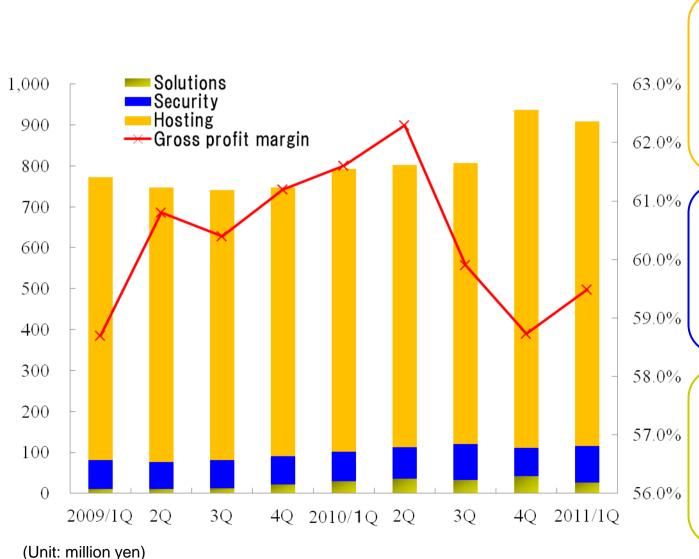
Hosting Services
1,694 million yen
(up 10.7% year on year,
down 0.0% quarter on quarter)
=> Good performance shown by Wadax Inc.

Security Services
455 million yen
(up 15.6% year on year,
up 2.6% quarter on quarter)
=> Healthy results at sales bases mainly outside
Japan

Solutions Services
127 million yen
(up 10.4% year on year,
down 3.6% quarter on quarter)
=> The fall resulting from a sales decline due to the
Great East Japan Earthquake

## Cost of Sales by Segment (Quarterly Trends)





Hosting Services
794 million yen
(up 17.0% year on year,
down 2.2% quarter on quarter)
=> Increased after Wadax Inc. joined the Group
last year (effect evident from 4Q of 2010
onwards)

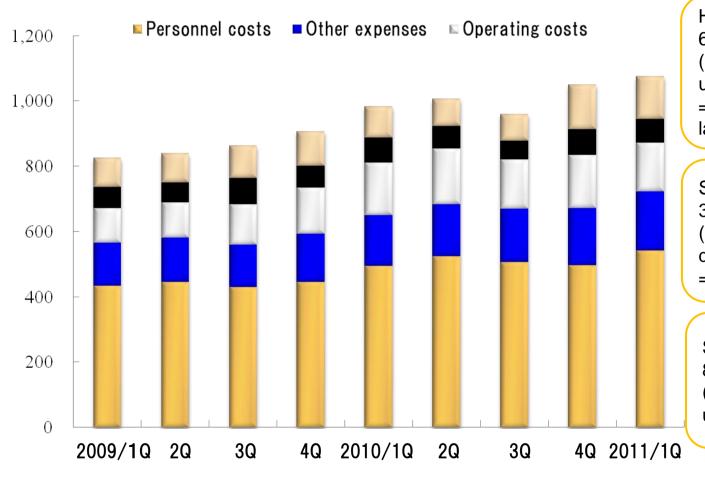
Security Services
88 million yen
(up 22.9% year on year,
up 27.7% quarter on quarter)

=> Cost of strengthening the certificate authority

Solutions Services
27 million yen
(up 5.3% year on year,
down 19.1% quarter on quarter)
=> The fall resulting from a sales decline due to
the Great East Japan Earthquake

## SG&A Expenses by Segment (Quarterly Trends)





Hosting Services
679 million yen
(up 10.2% year on year,
up 4.2% quarter on quarter)
=> Increased after Wadax Inc. joined the Group
last year

Security Services
305 million yen
(up 9.0% year on year,
down 1.9% quarter on quarter)
=> Growth of overseas sales personnel

Solutions Services 89 million yen (up 5.7% year on year, up 1.7% quarter on quarter)

(Unit: million yen)

Increase in leased assets

#### **Consolidated Balance Sheets**

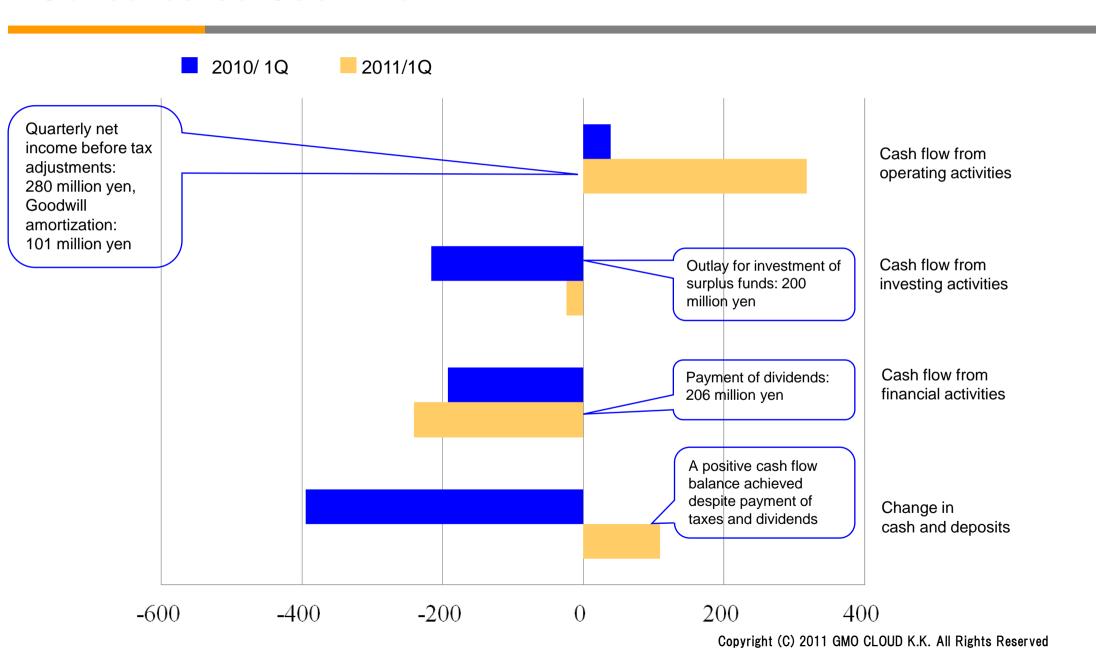


(Unit: million yen)	4Q FY2010	1Q FY2011
Current assets	3,846	3,967
Cash and deposits	2,733	2,843
Accounts receivable	705	724
Other current assets	413	407
Provision for doubtful debts	-5	-7
Fixed assets	2,828	2,778
Tangible fixed assets	296	378
Intangible fixed assets	2,030	1,909
Of the above, software	669	649
Of the above, goodwill	1,346	1,245
Investments and other assets	501	489
Total assets	6,675	6,746

			i
(Unit: million yen)	4Q FY2010	1Q FY2011	
Current liabilities	2,518	2,568	
Advance payment received	1,584	1,606	
Other current liabilities	933	962	Backlog
Fixed liabilities	195	238	
Total liabilities	2,714	2,807	
Shareholders' equity	4,177	4,074	
Gaps in appraisals, conversions, etc. Foreign current transaction accounts	-259	-177	
Minority equity	43	41	Dividend payment
Net assets	3,961	3,938	
Liabilities, net assets total	6,675	6,746	

#### **Consolidated Cash Flow**







# 3. Business Overview[Hosting Business]

## Hosting Business: Summary



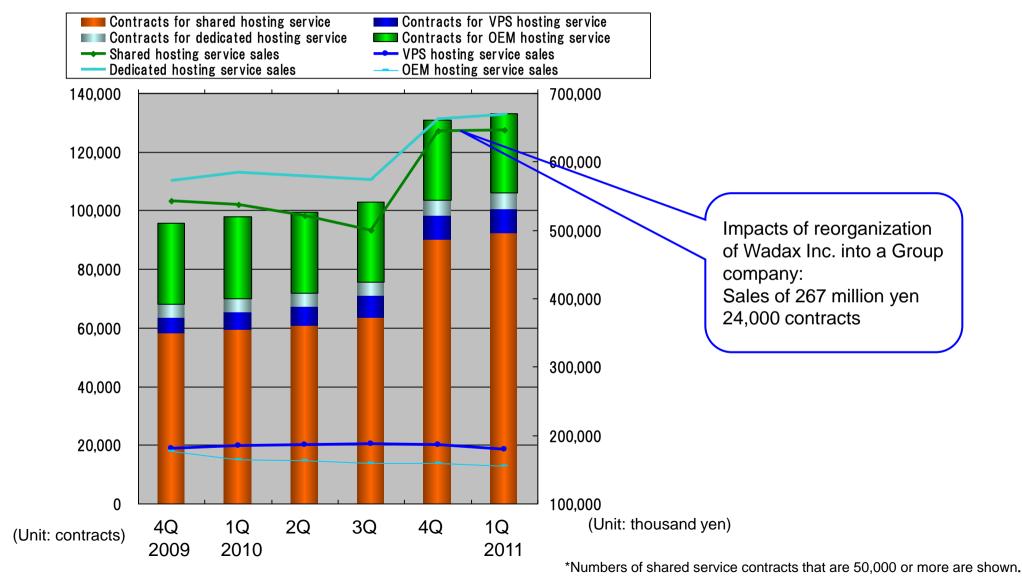
#### **♦ Shared / VPS hosting services**

- Services continue to expand to low-end markets with growth potential.
  - → Low-end brands of Rocket Net and DOMAIN KING
  - → Reorganization of Wadax Inc. into a Group company

#### **♦ Dedicated / managed hosting services**

- GMO Cloud private cloud solution released in February 2011
- Strengthening of sales force and revision to the organization and system since October 2010
  - → Their effect expected in the coming second half

#### Hosting Business: Sales and Number of Contracts by Product GMOCLOUD





# 3. Business Overview[ Security Business]

## Security Business: Summary



#### Geographical expansion

- Sales in overseas bases (in the UK and US) expanded steadily.
- Expansion to neighboring countries (in Europe, the Americas and Southeast Asia) proceeded steadily.

#### Expanding sales channels

- The number of partners was increased by introducing a one-click SSL service.
- Support was enhanced.

#### Providing convenient products

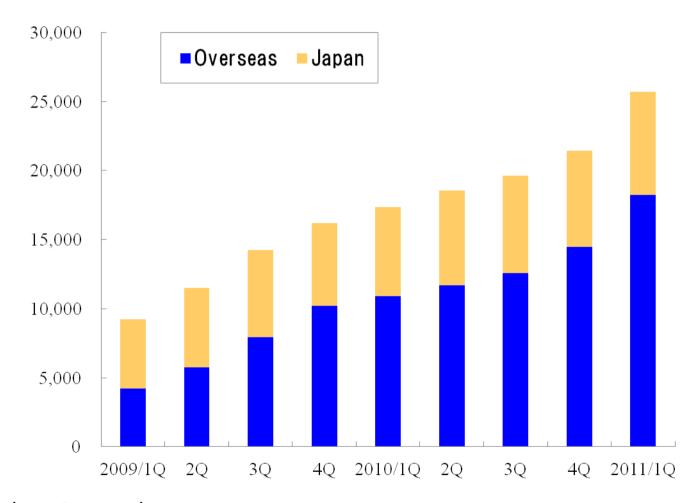
- Provision of JCAN certification authority service and JCAN business certificate service for the Japan Institute for Promotion of Digital Economy and Community (JIPDEC) was started.
- An AWS version of the second-generation, one-click SSL service (patented) was jointly developed with iret, Inc. and began to be provided.
  - A service for cloud service started.
     (A single-server certificate that can be used for multiple servers)

#### ♦ Challenge

- Operations were streamlined in response to rapidly surging numbers of certificates sold.

#### Security Business: Number of SSL Server Certificates Issued





#### Constant growth overseas

1Q of 2011

Japan: 7,462 certificates

Overseas: 18,242 certificates

Total: 25,704 certificates

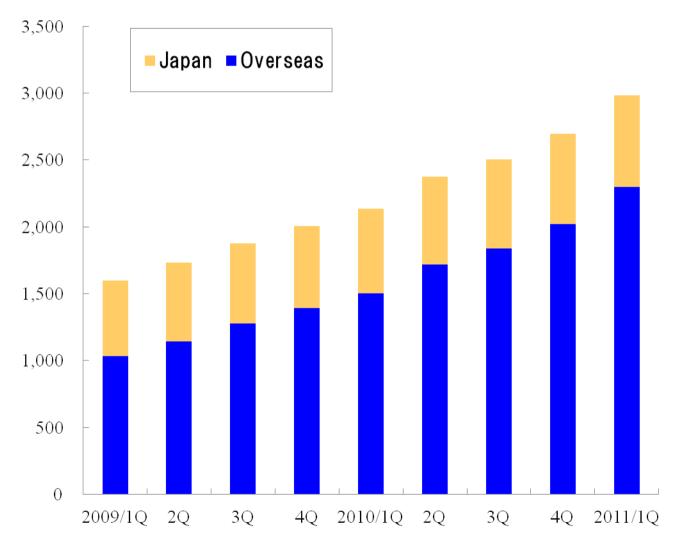
- Up 48.0% year on year

- Up 20.1% quarter on quarter

(Unit: Certificates)

# Security Business: Number of Resellers





The resellers network is broadening across the globe

1Q of 2011

Japan: 685 companies

Overseas: 2,299 companies

Total: 2,984 companies

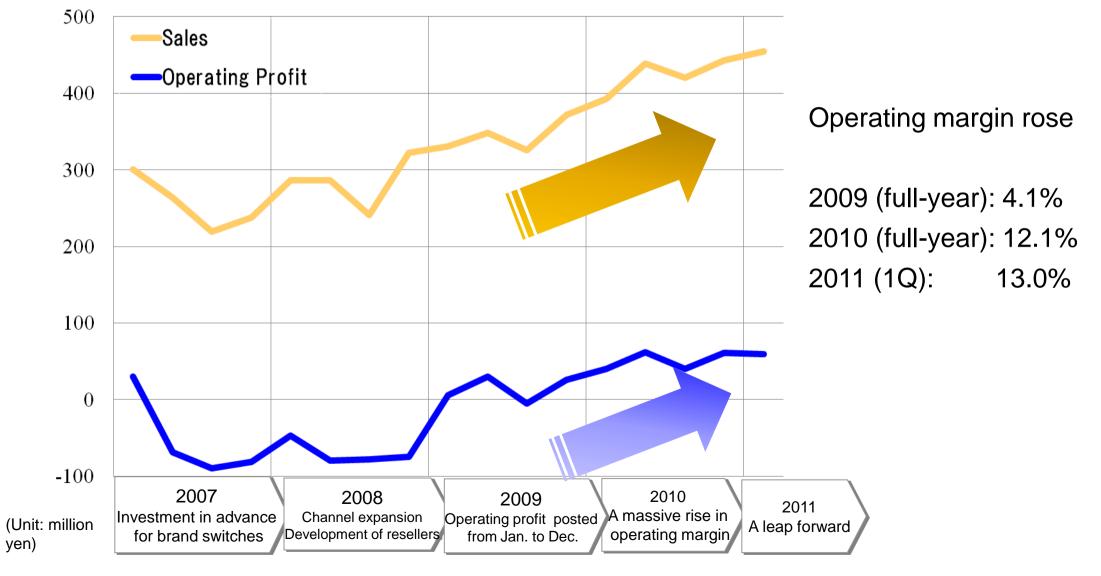
- Up 39.6% year on year

- Up 10.8% quarter on quarter

(Unit: resellers)

#### Security Business: Trends in Sales and Operating Profit







# 3. Business Overview

[ Solutions Business]

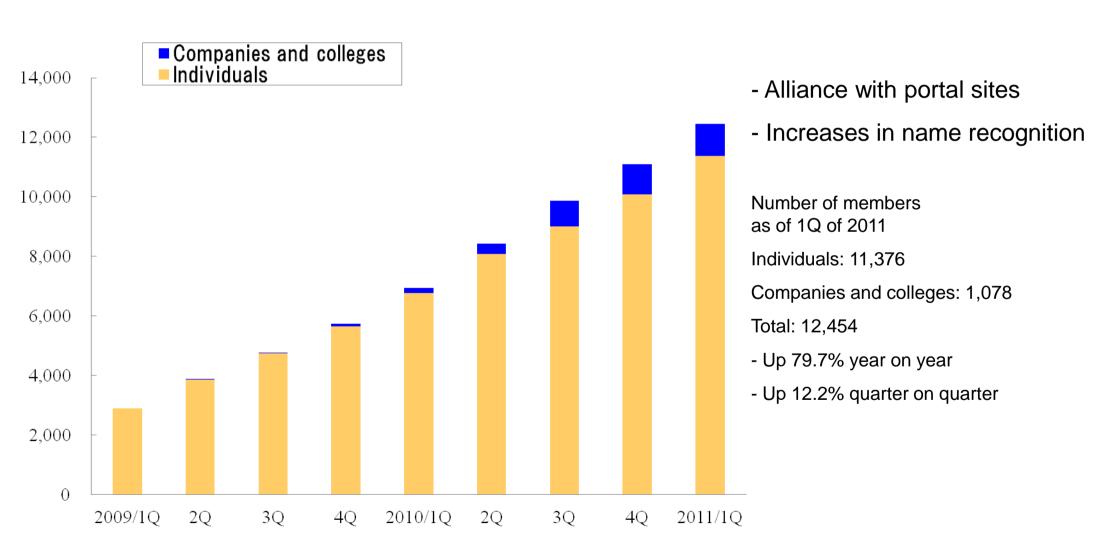
# Solutions Business: Summary



(1) Aiming to be the leader in the region	(2) SaaS	
COMMUNICATION TELECOM INC. CMT Inc.	GMO Fast Translation, INC.	
Communication Telecom Website Publishing Plan For Bussiness  Website production support		
<b>iii あきないクレジット</b> Support for web production companies	ZL-FOMIF	
ago Co Follow ma	Translation service	
Sales support for online stores (development and sale of customer attraction tools for websites for mobile terminals)		
Support for corporate introduction of information technology		
	COMMUNICATION TELECOM INC. CMT Inc.  Website production support  Support for web production companies  Sales support for online stores (development and sale of customer attraction tools for websites for mobile terminals)	

#### Solutions Business: Fast Translation Service





## Solutions Business: Services for Smartphones





Electronic book distribution solution (Smartphone-ready)



Strong sales of cell-phone websites (Smartphone-ready)



# 4. Financial Forecast 2011

#### Financial Forecast: Qualitative Information



#### **♦** Hosting Services

- Launch new services in the growing market for cloud services.
  - → GMO Cloud private cloud solution released on February 7
- Increase sales of enterprise services.
- Achieve profitability for low-end brands.

#### **♦ Security Services**

- Continue to expand global market share.
  - → Promote multilingual operations and alliances with local partners.
- Continue to strengthen overseas resellers.
  - → Convenience of the patented one-click SSL
- Introduce new services.
  - → Provision of JCAN certification authority service and JCAN business certificate service for the Japan Institute for Promotion of Digital Economy and Community (JIPDEC) started

#### **♦** Solutions Services

- Services for cloud solutions
  - → Sales of smartphones, production of cell-phone websites and electronic book distribution solution
- Fast translation service

#### Financial Forecast: FY2011 Financial Forecast



(Unit:million yen)	FY2010	FY2011(Forecast)	Percentage Change	
Sales	8,333	9,791	+17.5%	
Operating Profit	1,064	1,156	+8.6%	
Ordinary Profit	1,069	1,150	+7.6%	
Net Profit	681	636	-6.6%	
Net profit per share (yen)	5,807.06	5,485.43	-5.5%	

#### [Sales]

- **♦** Hosting Business
  - 7,230million yen (Y o Y +16.9%)
- **Security Business** 
  - 2,007million yen (Y o Y +18.3%)
- ♦ Solutions Business
  607million yen (Y o Y +14.2%)

#### **[Operating Profit]**

- **♦ Hosting Business** 
  - 844million yen (Y o Y +1.3%)
- **♦** Security Business
  - 243million yen (Y o Y+19.0%)
- **♦** Solutions Business
  - 45million yen (Y o Y +6346.0%)

# Financial Forecast: Segment Information



	Sa	les			Operating Profit		
(Unit:million yen)	FY2010	FY2011 (Forecast)	YoY	(Unit:million yen)	FY2010	FY2011 (Forecast)	YoY
Hosting Services	6,184	7,230	+16.9%	Hosting Services	835	844	+1.1%
Security Services	1,697	2,007	+18.3%	Security Services	204	243	+19.0%
Solutions Services	531	607	+14.2%	Solutions Services	0	45	+6,346%
Intercompany transaction adjustment or all companies	-79	-53	_	Intercompany transaction adjustment or all companies	24	24	_
Consolidated total	8,333	9,791	+17.5%	Consolidated total	1,064	1,156	+8.6%

# GMOCLOUD



For inquires about this material please contact:

GMO CLOUD K.K.

Investor Relations, Accounting & Finance Div.

TEL:03-6415-6100

E-mail: ir @gmocloud.com

or use the online inquiry form at

http://ir.gmocloud.com/